

PRE-RACE SHUTTLES -

HOTEL SHUTTLES TO HALF MARATHON START AT CONN CREEK

- 🖸 River Terrace Inn / Westin Verasa (hotel guests only): Depart at 5:10am
- Marriott / Hilton Garden Inn (hotel guests only): Depart at 5:10am
- 🟶 Hampton Inn / Hawthorn Suites / The Knoll Hotel (hotel guests only): Depart at 5:10am
- Downtown Napa Hotels Dwight Murray Plaza: (general parking available) Depart at 5:10am

JUSTIN-SIENA HIGH SCHOOL TO HALF MARATHON START (GENERAL PARKING AVAILABLE)

Buses depart at 5:15am

HOTEL SHUTTLES TO MARATHON START IN CALISTOGA

- River Terrace Inn / Westin Verasa (hotel guests only): Depart at 5:40am
- Marriott / Hilton Garden Inn (hotel guests only): Depart at 5:40am
- Hampton Inn / Hawthorn Suites / The Knoll Hotel (hotel guests only): Depart at 5:40am
- Downtown Napa Hotels Dwight Murray Plaza: (general parking available) Depart at 5:10am

VINTAGE HIGH SCHOOL TO MARATHON START (GENERAL PARKING AVAILABLE)

🖸 Buses depart at 5:30am

POST-RACE SHUTTLES

ALL POST-RACE SHUTTLES WILL LOAD 200 YARDS WEST OF THE FINISH LINE AT VINTAGE HIGH SCHOOL (OFF TROWER AVE) AND WILL DISPLAY PLACARDS INDICATING THEIR DESTINATION.

POST-RACE JUSTIN-SIENA / MARRIOTT / HILTON GARDEN INN SHUTTLE

Runs continuously from 9am-2pm

POST-RACE DOWNTOWN NAPA SHUTTLE

Drops at River Terrace / Westin and Dwight Murray Plaza in Downtown Napa. Runs continuously from 9am - 2pm.

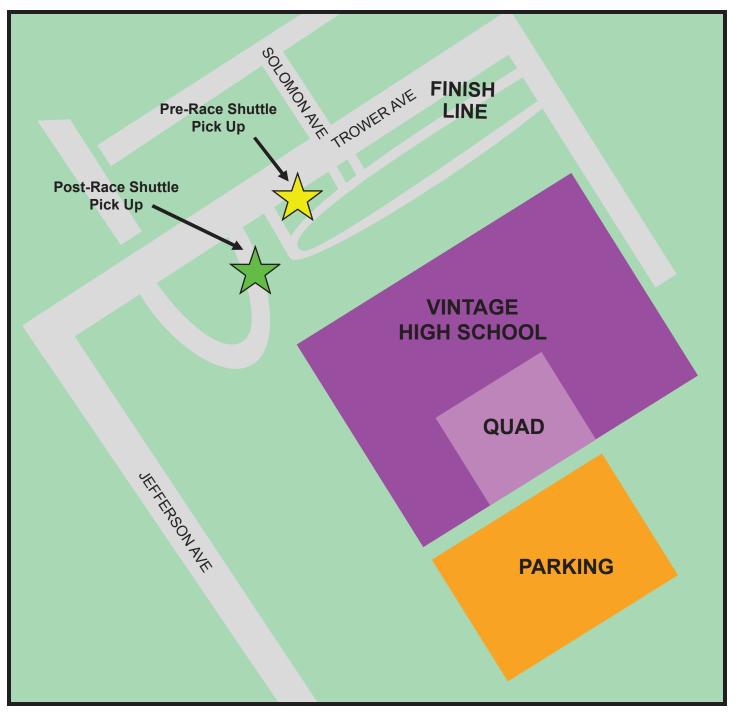
POST-RACE HAMPTON INN / HAWTHORN SUITES / THE KNOLL SHUTTLE

Runs continuously from 9am–2pm

POST-RACE CALISTOGA SHUTTLE

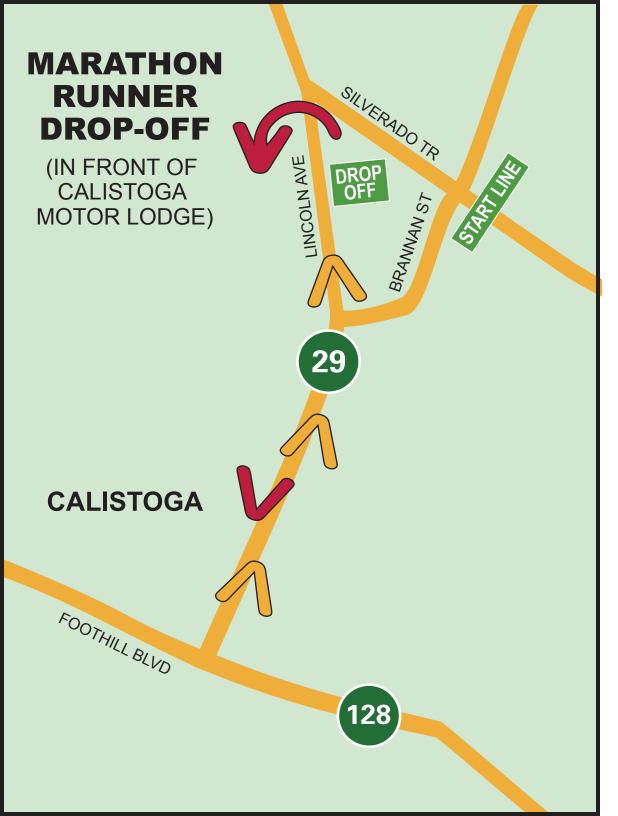
* One shuttle will return to Calistoga with departure at 12:30pm

VINTAGE HIGH SCHOOL SHUTTLE MAP







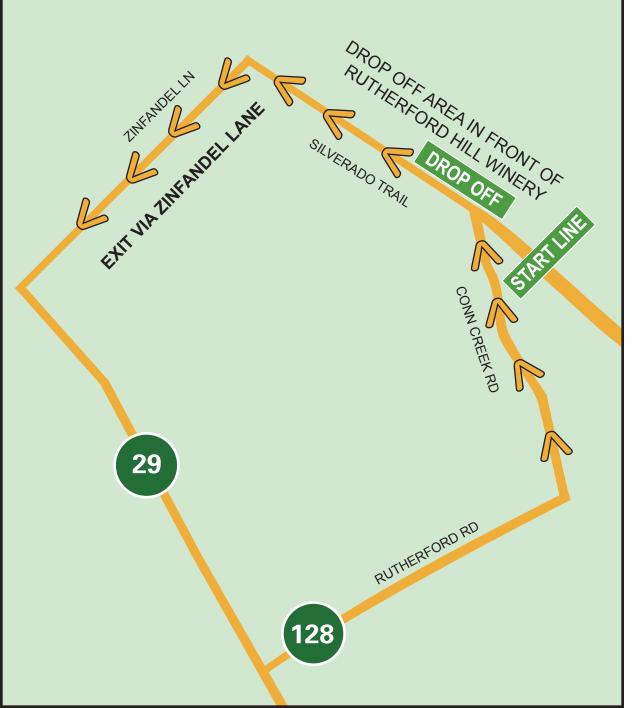


INSTRUCTIONS FOR MARATHON RUNNER DROP-OFF

Drop off is available near Lincoln Avenue and Silverado Trail. All runners being dropped off at the Marathon start **MUST** approach from Highway 29 using Lincoln Avenue to access the drop off location (in front of Calistoga Motor Lodge).



HALF MARATHON RUNNER DROP OFF



INSTRUCTIONS FOR HALF MARATHON RUNNER DROP OFF

Drop off is available at Silverado Trail and Hwy 128. All runners being dropped off at the Half Marathon start **MUST** approach from Highway 29 using Rutherford Road and Conn Creek Rd (Highway 128).

There is absolutely **NO PARKING** in this area—you will be directed to pull off on the shoulder, exit the vehicle, and the driver will depart using NB Silverado Trail to Zinfandel Lane. The roads around the Start Line will close promptly at 6:45am.

Please leave yourself plenty of time to get to the Start Area prior to roads closing.

