






- Course Legend**
- Marathon Course:**
-  Closed to Thru Traffic
 -  Open to Traffic
(residents, emergency, and winery employees allowed with CHP escort)
 -  Mile Markers
 -  Water Stations
 -  Restrooms

bryankrouse-designs.com

